

HOT WORK TOOL STEELS

Application Segments



Available Product Variants

Long Products*	Plates	Open Die Forgings	
* Presented data refer excl	usivly to long products. Plec	use observe the detailed exp	planations at the end of the data sheet (pdf).

Product Description

BÖHLER W300 ISODISC is a 5% chromium steel and corresponds to material number 1.2343 (X37CrMoV5-1). This common tool steel has good hot toughness as well as a high hot hardness and a high resistance against heat-checkings. The combination of these properties makes it a standard choice in extrusion, forging and low-pressure die casting. This material is also available as W300 ISOBLOC which is a remelted grade with improved cleanliness, homogeneity and toughness.

Process Melting

Airmelted

Properties

- > Toughness & Ductility : good
- > Wear Resistance : good
- > English (United Kingdom) : very high
- > Hot Hardness (red hardness) : good
- > Polishability : good
- > Thermal conductivity : good
- > Micro-cleanliness : good

Applications

- > Extrusion
- > High Pressure Die-Casting
- > Progressive Forging (Hatebur)
- > Forging Applications
- > Rolls
- > Hotrunner systems
- > Forging (Hot / Semi-hot)
- Injection Molding
- > Mechanical Engineering
- > General Components for Mechanical Engineering
- > Shearing / Machine Knives
- > Gravity / Low Pressure Die-Casting
- > Press Hardening / Hot Stamping
- > Fasteners, Bolts, Nuts
- > Machine knife (for producers)
- > Tool Holders (milling, drilling, turning & chucks)





Technical data

Material designation		Standards	
1.2343	SEL	4957	E
X37CrMoV5-1	EN	G4404	J
	UNS	`	
H11	AISI		
SKD6	JIS		

landaras		
	4957	en iso
	G4404	JIS

Chemical composition (wt. %)

с	Si	Mn	Cr	Мо	V
0.38	1.10	0.40	5.00	1.20	0.40

Material characteristics

	High temperature strength	High temperature toughness	High temperature wear resistance
BÖHLER W300 ISODISC	**	***	**
BÖHLER W300 ISOBLOC	**	****	**
BÖHLER W302 ISODISC	***	***	***
BÖHLER W302 ISOBLOC	***	***	***
BÖHLER W303 ISODISC	****	***	****
BÖHLER W320 ISODISC	***	**	***
BÖHLER W350 ISOBLOC	***	****	***
BÖHLER W360 ISOBLOC	****	****	****
BÖHLER W400 VMR	**	****	**
BÖHLER W403 VMR	****	****	****

Delivery condition

Annealed					
Hardness (HB)	max. 229				
Hardened and Tempered					
Hardness (HRC)	40 to 55 bars hardened and tempered (BHT)				
Hardened and Tempered					
Hardness (HRC) 30 to 44					

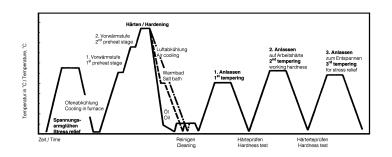




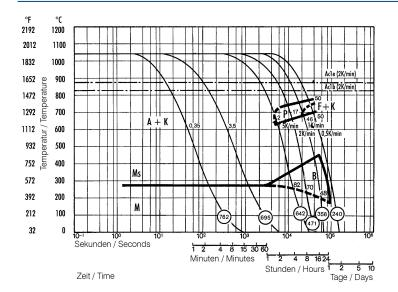
Heat treatment

Annealing					
Temperature	750 to 800 °C	Holding time 6 to 8 hours. Slow, controlled furnace cooling at 10 to 20°C/h (50 to 68 °F/hr) to approx. 600°C (1112°F), further cooling in air.			
Stress relieving					
Temperature	600 to 670 °C	For stress relief after extensive machining or for complicated tools. Holding time depending on tool size after complete heating 2 - 6 hours in neutral atmosphere. Slow furnace cooling.			
Hardening and Te	empering				
Temperature 1,000 to 1,030 °C		Holding time after temperature equalization: 15 to 30 minutes; Quenching: Oil, salt bath (5 - 550°C [932-1022°F]), air, vacuum; After hardening, tempering to the desired working hardness (see tempering chart).			

Heat treatment sequence



Continuous cooling CCT curves



Austenitising temperature: 1030°C (1886°F) Holding time: 15 minutes

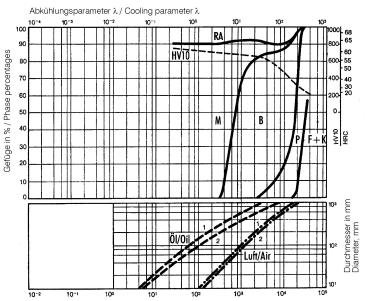
O Vickers hardness

2...46 phase percentages 0.35...3.5 cooling parameter, i.e. duration of cooling from 800 - 500°C (1472-932°F) in s x 10⁻² 5...0.5 K/min cooling rate in K/min in the 800 - 500°C (1472-932°F) range



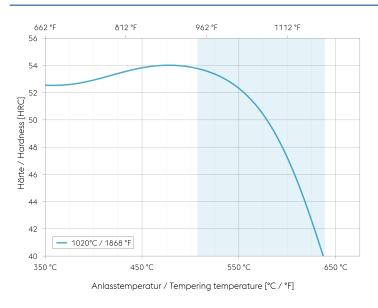


Quantitative phase diagram



Kühlzeit von 800°C auf 500°C in Sek. / Time of cooling from 800°C to 500°C (1472-932°F) in seconds

Tempering chart



A... Austenite B... Bainite F... Ferrite K... Carbide M... Martensite P... Perlite RA... Retained austenite

1... Edge or face 2... Core

Tempering:

Slow heating to tempering temperature immediately after hardening (time in furnace 1 hour for each 0,787 inch (20 mm) of workpiece thickness but at least 2 hours / cooling in air).

It is recommended to temper at least twice.

A third tempering cycle for the purpose of stress relieving may be advantageous.

1st tempering approx. 86° F (30° C) above maximum secondary hardness.

2nd tempering to desired working hardness.

The tempering chart shows average tempered hardness values.

3rd for stress relieving at a temperature 86 to 122°F (30 to 50°C) below highest tempering temperature.

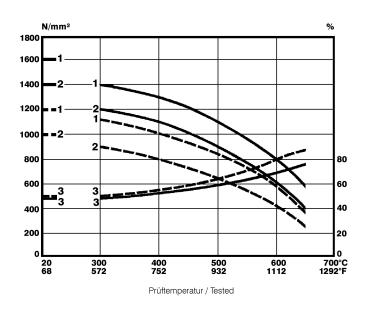
Recommended tempering temperature range is indicated by the blue area in the chart.

Hardening temperature: 1020°C (1868°F) Specimen size: square 50 mm





Hot strength chart



- heat treated 1600 N/mm² ----- heat treated 1200 N/mm² 1... Tensile strength N/mm² 2... 0.2% proof stress N/mm²
- 3... Reduction of area %

Physical Properties

Temperature (°C)	20	
Density (kg/dm³)	7.8	
Thermal conductivity (W/(m.K))	24.9	
Specific heat (kJ/kg K)		
Spec. electrical resistance (Ohm.mm²/m)		
Modulus of elasticity (10 ³ N/mm ²)		

Thermal Expansions between 20°C | 68°F and ...

Temperature (°C)	100	200	300	400	500	600	700
Thermal expansion (10 ⁻⁶ m/(m.K))	11.5	12	12.2	12.5	12.9	13	13.2

If other available product variants are listed in addition to long products, please note that these may differ in terms of melting process, technical data, delivery and surface condition as well as available product dimensions. For mandatory technical specifications, other requirements and dimensions, please contact our regional voestalpine BÖHLER sales companies. The data contained in this brochure is merely for general information and therefore shall not be binding on the company. We may be bound only through a contract explicitly stipulating such data as binding. Measurement data are laboratory values and can deviate from practical analyses. The manufacture of our products does not involve the use of substances detrimental to health or to the ozone layer.

voestalpine BÖHLER Edelstahl GmbH & Co KG Mariazeller Straße 25 8605 Kapfenberg, AT T. +43/50304/20-0 E. info@bohler-edelstahl.at https://www.voestalpine.com/bohler-edelstahl/de/

